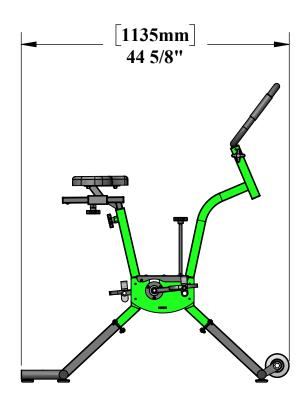
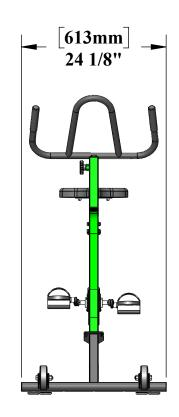
PROWAVE POOL BIKE SHOWN WITH OPTIONAL COMFORT SEAT





SPECIFICATIONS:

FRAME: TYPE 316 STAINLESS STEEL FINISH: POLYESTER POWDER COAT: BLACK WITH ACCENT COLOR

FLYWHEEL: 316 STAINLESS STEEL CRANK: STAINLESS STEEL ROD WITH STAINLESS STEEL BEARINGS

COMFORT SEAT: UHMW PLASTIC & CLOSED CELL NATURAL FOAM

SEAT ADJUSTMENT: SEAT CAN BE ADJUSTED TO 9 DIFFERENT

SETTINGS VERTICALLY AND 4 HORIZONTALLY

HANDLEBARS: HANDLEBARS CAN BE ADJUSTED

TO 7 DIFFERENT SETTINGS VERTICALLY

POOL DEPTH: 3.5 TO 5 FEET(1 TO 1.5 METERS)

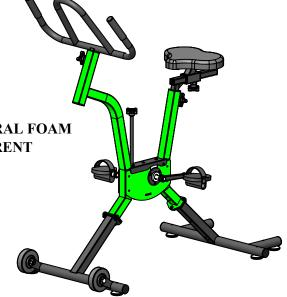
FOR OPTIMAL USE

BIKE WEIGHT: 38LBS (17kg)

WEIGHT CAPACITY: 300LBS (136kg) WARRANTY: 3 YEARS FOR FRAME

(NOT INCLUDING POWDER COAT)

1 YEAR FOR PARTS & TRANSMISSION





9889 GARRYMORE LANE MISSOULA, MT 59808 (406) 549-0769 FAX (406) 549-2602

NOTE:

*SPECIFICATIONS ARE SUBJECT TO CHANGE WITHOUT NOTICE

PROWAVE PROWAVE	
PART #: F-PWRWV & F-PWCS	
SCALE: 1:16	DATE: 3/15/2019
DRAWN BY: KR	REVISION: A