
Operation Instruction











 \Longrightarrow Insert the faucet tube.



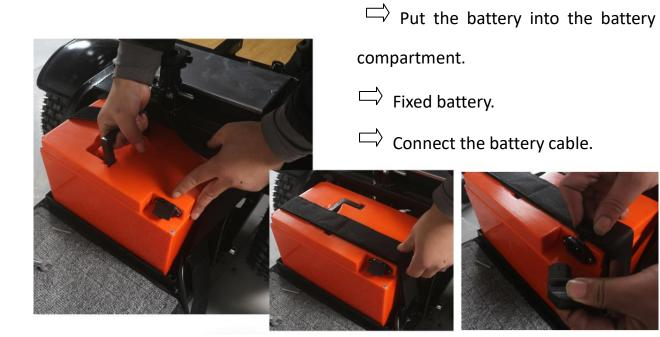


 $\widehat{{\rm T}}$ Grasp the faucet handle and move out of the scooter slowly.



 \Box

Install the screw of the faucet handle.





 \Box Pull the push rod under the seat

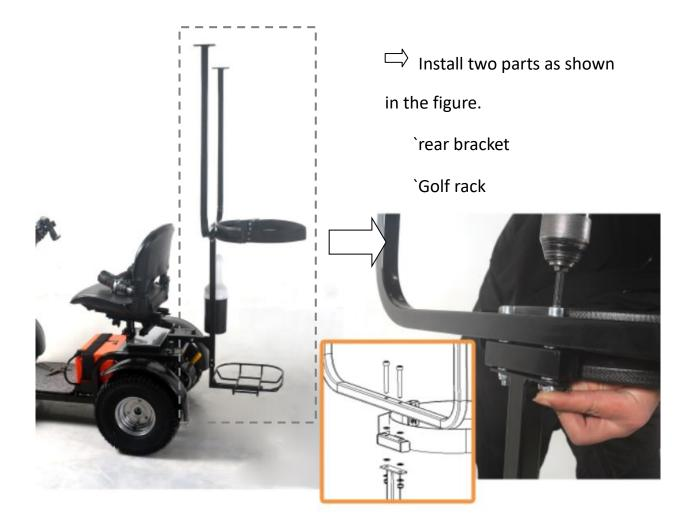
to fix the seat.

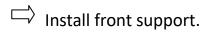




 \Box Install the Golf Stand.







Tighten the screws.

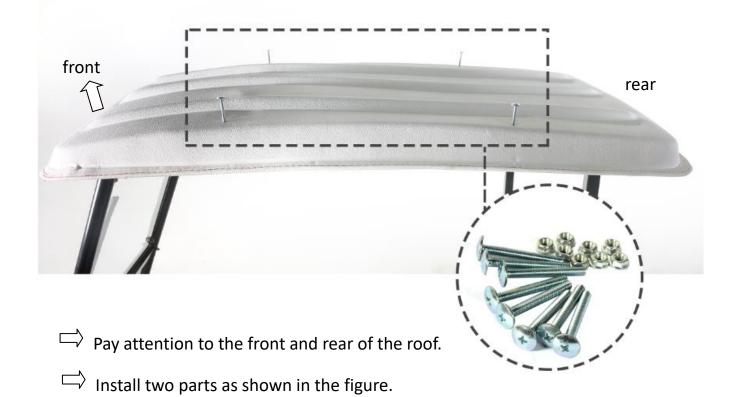








 $\widehat{\amalg}$ Install two parts as shown $% \widehat{\blacksquare}$ in the figure.Tighten the screws.



Tighten the screws.



Switch to electric mode.



Turn on the power.



Driving.